

Exane BNP Paribas September 18 - 19, 2017

SINGAPORE & HONG KONG



September 18 – 19, 2017 Singapore & Hong Kong



- 1 / Levers for Growth
- 2 / Levers for Competitiveness
- 3 / Ambition for Profitability



September 18 – 19, 2017 Singapore & Hong Kong



Levers for Growth



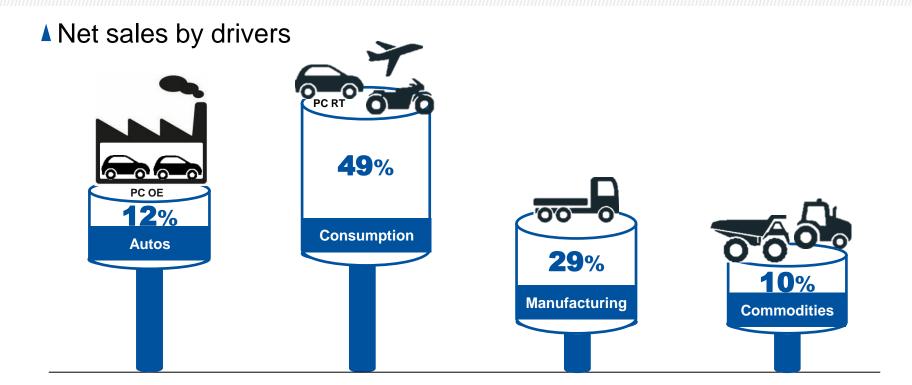
Four domains of growth



CUSTOMER – INNOVATION – GROWTH – COMPETITIVENESS



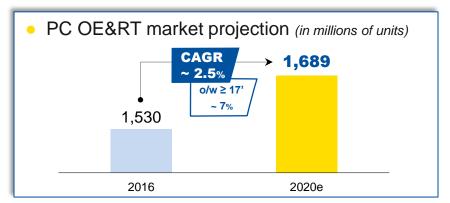
A business model strongly linked to consumption

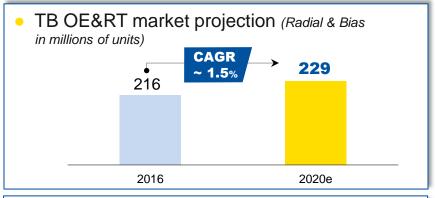


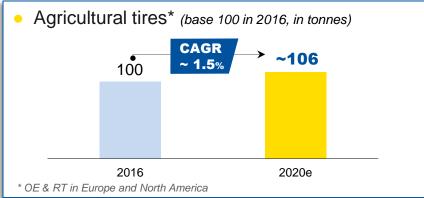


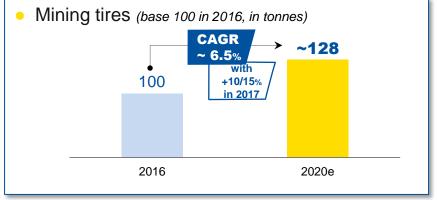


2016-2020 projections: growing worldwide demand

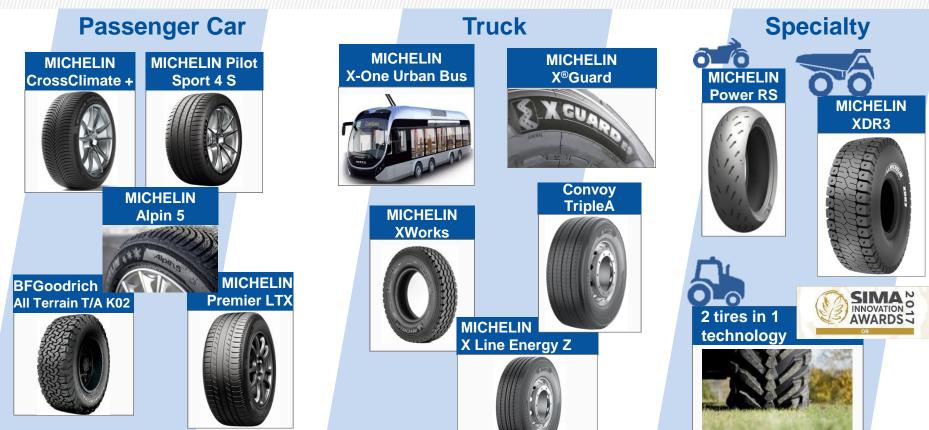









Product launches driving volume and market share gains



MICHELIN tire – Highest performance new and worn out




MICHELIN ACORUS technology makes the tire and wheel assembly flexible: it bends but does not break

- Michelin patented new technology for the PC incorporates two flexible rubber flanges mounted on a special wheel body, developed by Maxion Wheels, world's leading manufacturer of wheels.
- A flexible tire and wheel assembly that improves the ride and comfort and also absorbs impacts from potholes and kerbs.
- Initially sold in 19" and above sizes to the OE premium automakers, this Michelin innovation is compatible with all tires on the market.

In tests* with a 21" tire driven through a pothole:

- standard assembly version punctured the tire at 28kph
- the MICHELIN ACORUS technology flexible assembly did not puncture at any speed





^{*} Tire dimension: 285/30R21; pothole: 80mm deep, 700mm long, 70° impact angle

Acquisition of NexTraq, a US industry leader in the field of commercial-fleet telematics

- Leader in SaaS fleet management for small-to medium-size businesses (Class 3-5 fleets ranging from 2 to 50 vehicles)
- NexTraq helps customers with driver behavior, scheduling, route optimization, vehicle trip history, fuel card integration, vehicle maintenance, and data integration enhancing fleet productivity
- Significant synergies expected with the Michelin Group through:
 - Service and solutions platform in North America
 - Technology expertise cross-fertilization between Sascar, Michelin solutions and NexTrag
 - Volume growth thanks to the strategic fit between Michelin and NexTrag customer bases;



KEY FIGURES

• Turnover: ~\$50m

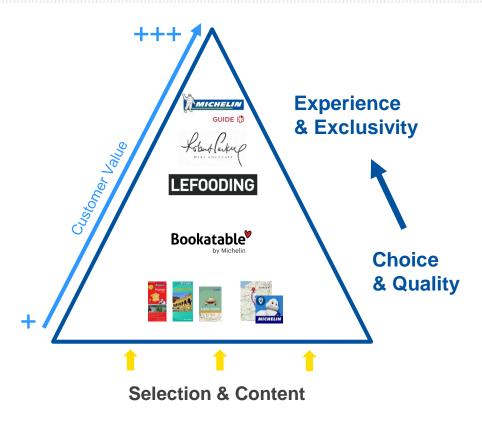
EBITDA: ~50%

 110,000 subscribers in 2016 (67,000 in 2010)

• 100 employees



Michelin Experiences: Become the global "Selection" benchmark in the world of gourmet dining and travel services



- Capitalize on the MICHELIN Guide's worldwide reputation in the field of fine dining
- Expand the geographic and segment footprint with aligned brands/solutions for our customers
 - Destinations
 - Professionals (chefs, winemakers, hoteliers, etc.)
 - Advertisers
 - High-income consumers
- Create and engage a broad, qualified, committed audience in the digital world to benefit all of our businesses



September 18 – 19, 2017
Singapore & Hong Kong



2 Levers for Competitiveness



H1 savings in line with 2017-2020 competitiveness plan

In € millions	H1 2017	2017-2020 plan
SG&A	64	500/550
Manufacturing - Logistics	60	450/500
Materials	22	150/200
Total	146	~1,200



The reorganization project announced in June will enable corporate positions to be reduced by 1,420 worldwide

▲ A more agile, customer-focused Group capable of unleashing all its power

- Leverage the age pyramid:
 - 3,500 employees retiring in France and the United States between 2018 and 2021
- Optimize hiring:
 - 2,080 new hires in France
 and the United States between 2018 and 2021





Age pyramid, Group and France* 16.4% Above 54 years old 25.2% 45-54 years old 35-44 years old 25-34 years old Up to 24 years old Group France

^{*} Manufacture Française des Pneumatiques Michelin

Investing to create value

- ▲ Successfully carry out our priority Capex and M&A projects to drive expansion:
- In growing markets: Premium PC, North America and Asia
- In the supply chain to improve customer service (information systems, logistics)
- In digital services
- In raw materials and semi-finished products



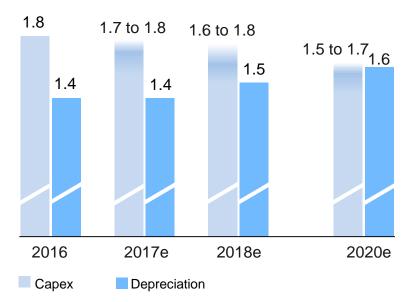






Closing the gap between Capex and depreciation:

(in € billions, at current exchange rates)





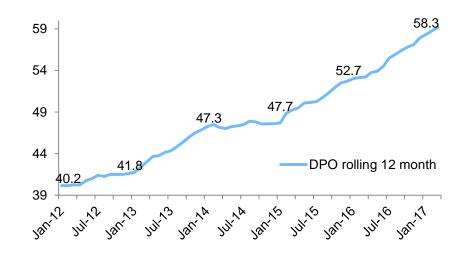
Optimizing Working Capital Requirements

- Inventory:
 - At least a €250m reduction expected from OPE by 2020 from 2016

- Receivables:
 - Benchmark position around 13% of net sales

Payables:

Further improvement through TOP and reverse factoring



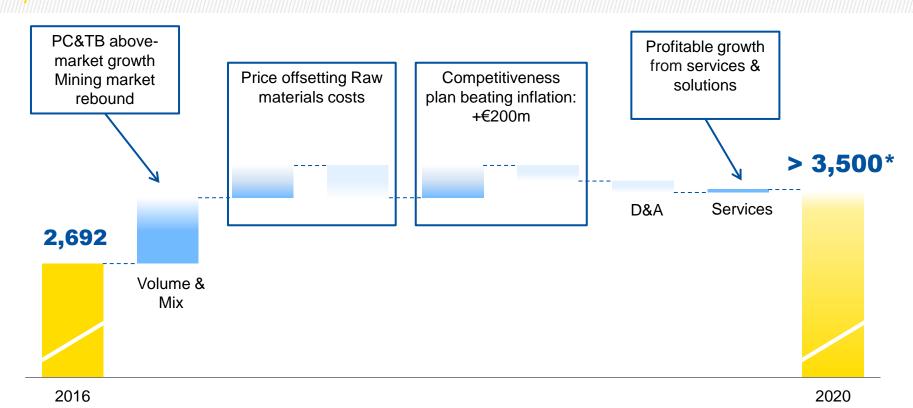
September 18 – 19, 2017
Singapore & Hong Kong



3 Ambition for Profitability



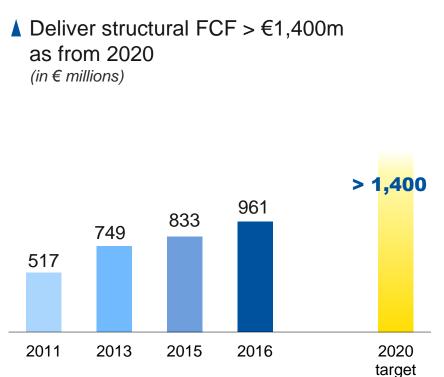
2016-2020 organic scenario: profitability levers

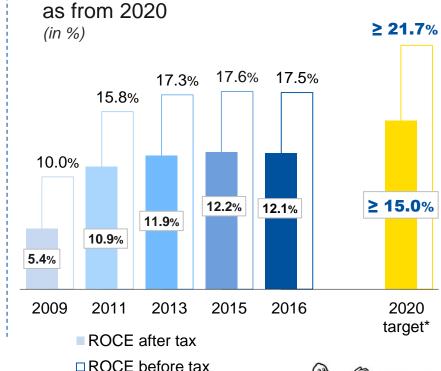


* At 2016 exchange rates

Singapore & Hong Kong - Exane BNP Paribas - September 18- 19, 2017

2016 performance in line with 2020 objectives





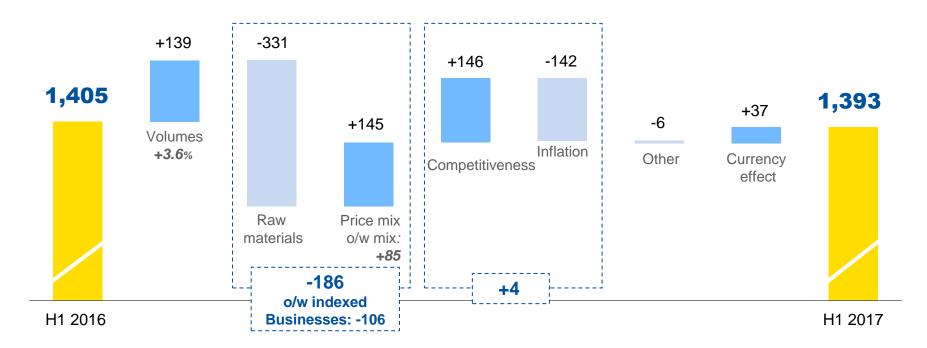
Deliver an after-tax ROCE* ≥ 15%

^{*} At constant scope of consolidation excluding goodwill

Singapore & Hong Kong - Exane BNP Paribas - September 18- 19, 2017

H1 2017 Operating income from recurring activities of €1.4 billion, stable and in line with the Group's roadmap

YoY change in operating income from recurring activities (in € millions)





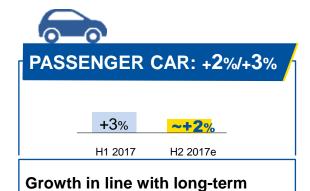
2017 guidance confirmed: on the road to our 2020 objectives

	2017
Volumes	Growth in line with the markets
Operating income from recurring activities at constant exchange rates	> 2016
Net price-mix/raw materials effect	Non-indexed businesses: neutral
Structural FCF*	>€900m

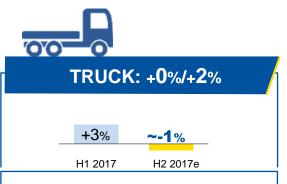


^{*} Adjusted for the payment in January 2017 of the €193m capitalized interest on OCEANE bonds

2017 market scenario: agile management in a highly volatile environment

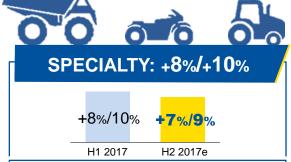


 H2 slightly better than Q2, which saw a fall-off in demand after the



Growth in line with long-term trends

H2 down due to H1 pre-buy



- Of which Mining tires: +10%/+15%
- Of which Agricultural tires: rebound in OE in Q2; slight increase in RT over the year
- Expanding markets in the other businesses

Source: Michelin

Q1 buying surge



trends

2017 scenario: agile management in a highly volatile environment

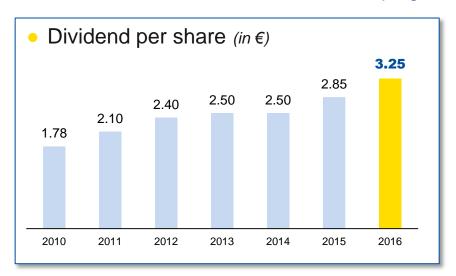
	H1 2017 as reported	H2 2017	2017
Impact of raw materials costs	-€331m	Around €450m headwind	Around €800m headwind
Currency effect	+€37m	€120 to €150m headwind	€85m to €115m headwind*
Net price-mix/ raw materials effect	Indexed -€106m Non-indexed -€80m	Positive	Indexed businesses: negative Non-indexed: neutral
Competitiveness plan gains vs. inflation	+€4m	Neutral	Slightly positive

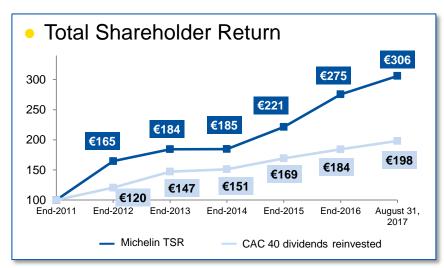


^{*} Based on August average exchange rates extended to December 2017, with 2013-2016 dropthrough ranging from 30% to 48%

Sustained shareholder return policy: dividends and share buybacks

- 2016 dividend: €3.25 per share, representing a payout ratio of 36.5%
- Share buyback programs
 - €750m committed in 2015-2016 and cancellation of 4.5% of outstanding shares
 - 2017: €71m delivered out of a €100m program to offset the dilution from share-based compensation








Michelin unveiled a concept tire that illustrates its vision of the mobility of the future in a combination of groundbreaking technologies and services.





An airless wheel



A tread which you can top up, with a 3D printer



Connected tire



September 18 – 19, 2017 Singapore & Hong Kong



Appendices



PC Tire Market: Good momentum in OE markets except in North America where vehicle sales are declining. Replacement demand shaped by high dealer inventories in Europe, North America and sustained market in China.

▲ July 2017/2016

% YoY change in number of tires	Europe including Russia & CIS*	Europe excluding Russia & CIS*	North America	Brazil	China
Original equipment	▲ +4%	▲ +5%	▼ -2%	+3 %	+6 %
Replacement	+2 %	▼ -1%	▼ -2%	+ 0%	4 +6%

▲ YTD July 2017

% YoY change in number of tires	Europe including Russia & CIS*	Europe excluding Russia & CIS*	North America	Brazil	China
Original equipment	▲ +1%	▲ +1%	▼ -0%	▲ +11%	+ 4%
Replacement	+ 4%	+ 2%	▼ -0%	+7 %	1 +7%

^{*} Turkey included

TB Tire Market: Flat replacement demand in Europe and strong growth in all other zones/segments helped by the comparison basis and a favorable economic environment.

▲ July 2017/2016

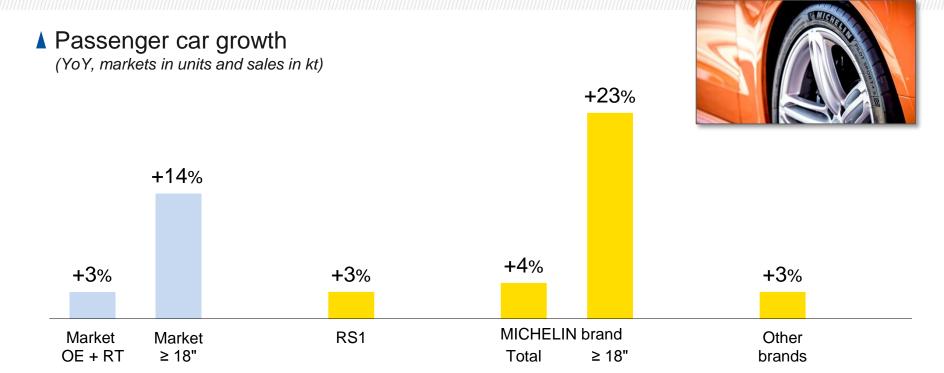
% YoY change in number of tires (Radial + Bias)	Europe including Russia & CIS*	Europe excluding Russia & CIS*	North America	Brazil
Original equipment	+7 %	▲ +7%	▲ +27%	+ 40%
Replacement	+2 %	+ 0%	▲ +25%	▲ +17%

▲ YTD July 2017

% YoY change in number of tires (Radial + Bias)	Europe including Russia & CIS*	Europe excluding Russia & CIS*	North America	Brazil
Original equipment	A +7%	+ 6%	+7 %	+8 %
Replacement	A +7%	+ 5%	+ 1%	▲ +12%

^{*} Turkey included

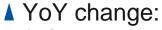
PC: still a robust product mix momentum

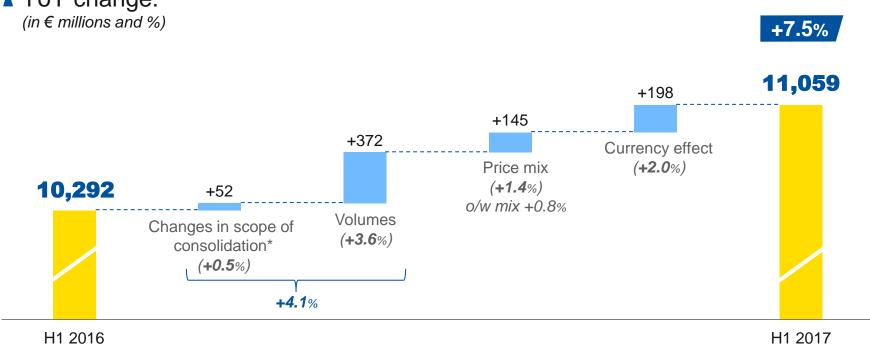


Source: Michelin



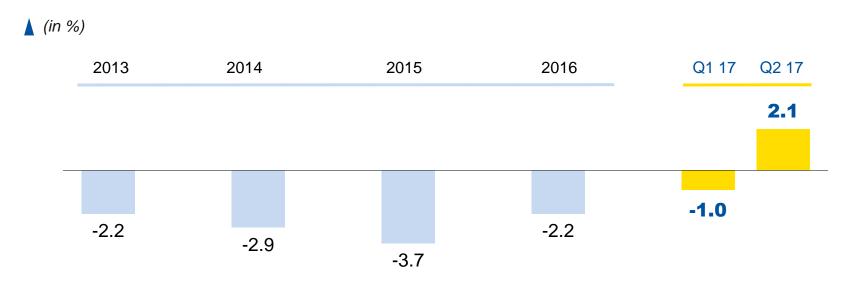
H1 2017 Net sales supported by growth in volumes and price increases





* Levorin

Q2 2017 price effect: first quarter of increase after more than four years of decline linked to raw materials price trend



Q2 2017: initial impact of the price increases ahead of their full impact in H2

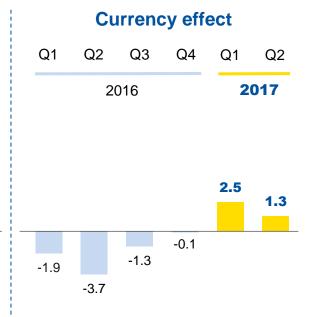


Q2 2017: volumes stable given the Q1 surge in early buying; initial impact of higher prices

▲ YoY quarterly change (in %)



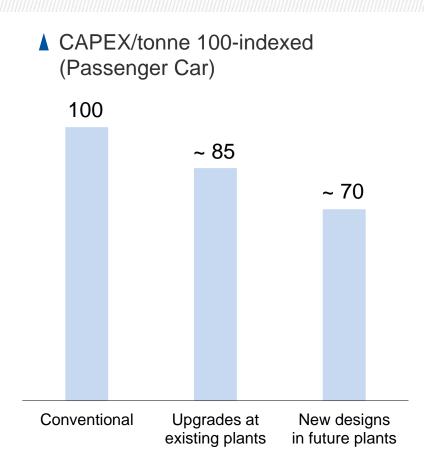




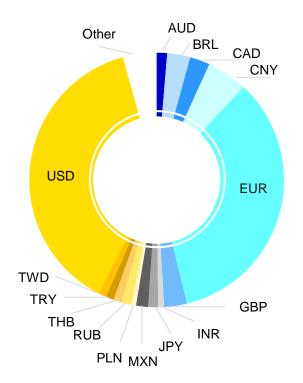


New drivers: decreasing capital expense costs

- Future plants will cost 30% less per tonne of passenger car tire than previous projects, thanks to:
 - The purchase of less customized machinery
 - Streamlined flows
 - More flexible building blocks
 - Co-designing products and processes
 - Optimized engineering processes
- The selected solutions will be aligned with the upgrades at existing plants, with the goal of reducing unit capex cost by 15%
- Differentiation of our products will remain unchanged



2016 net sales by currency



% of ne	et sales
AUD	1%
BRL	3%
CAD	3%
CNY	5%
EUR	34%
GBP	3%
INR	1%
JPY	1%
MXN	2%
PLN	1%
RUB	1%
THB	1%
TRY	1%
TWD	1%
USD	38%
Other	4%

 EBIT sensitivity to €/\$ exchange rate:

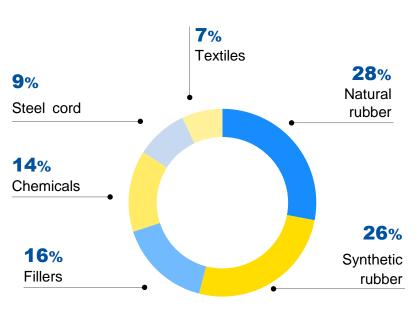
A one cent change in the average annual €/\$ exchange rate would lead to a € 15-20 million change in EBIT for the year.

 Reminder: annual Net sales to EBIT dropthrough ranging from 30% to 48% over 2013-2016

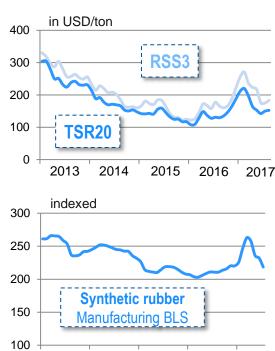


Raw materials in H1 2017

A Raw material purchases in H1 2017 (€2.6bn)



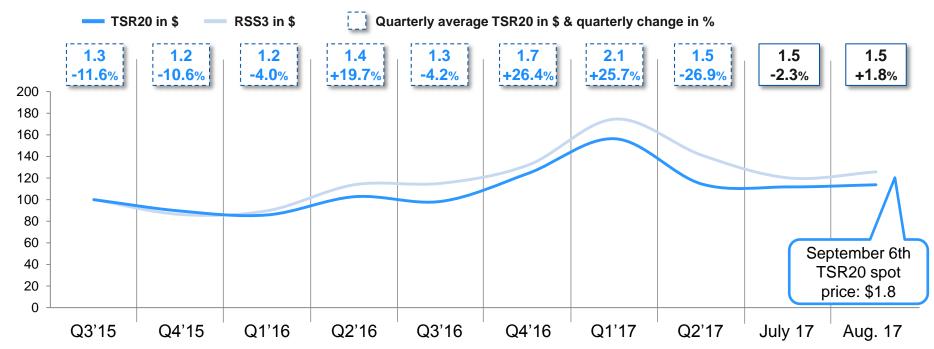






Natural rubber price trend

▲ At end-August 2017 (per kg, base 100 in Q3'15)

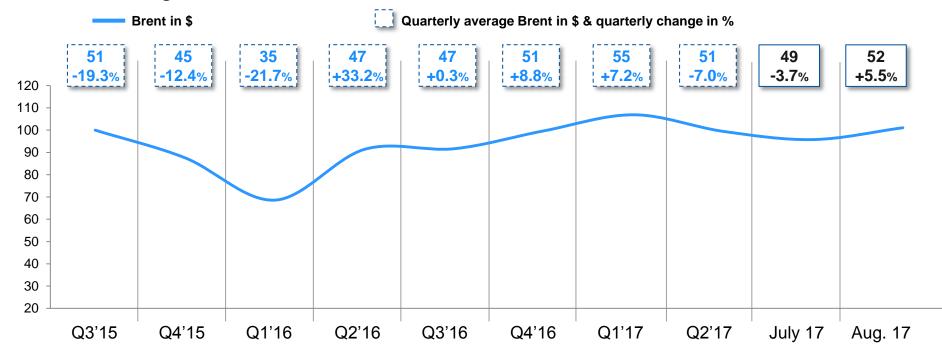


Source: SICOM



Brent price trend

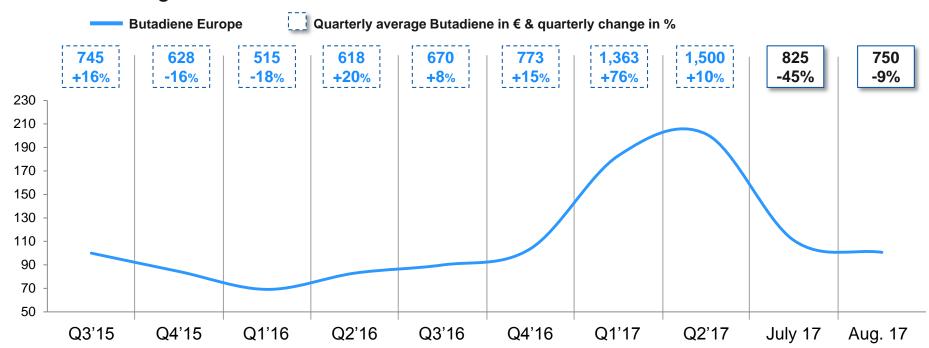
▲ At end-August 2017 (per barrel, base 100 in Q3'15)





Butadiene price trend

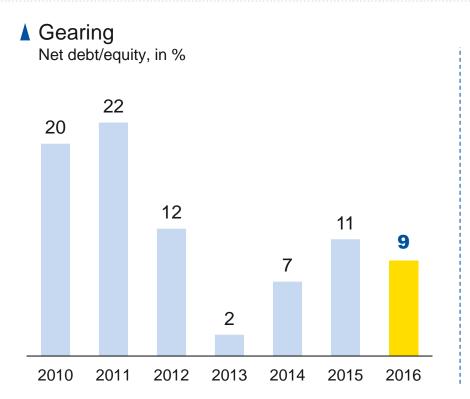
▲ At end-August 2017 (per ton, base 100 in Q3'15)



Source: IHS



A robust balance sheet after the share buybacks, confirmed by the rating agencies



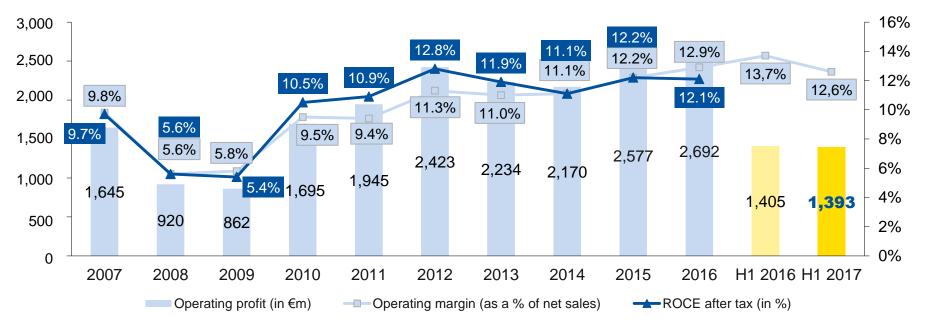
▲ Solid long-term ratings

Short term	S&P Moody's	A-2 P-2
Long term	S&P Moody's	A- A3
Outlook	S&P Moody's	Stable Stable



2016: a year of progress, in line with our 2020 roadmap

▲ Group operating income and margin* & ROCE



^{*} On recurring activities.



Improving PC margins: product innovation, contribution from the 17" and over strategy, better customer service

▲ RS1 operating income and margin*



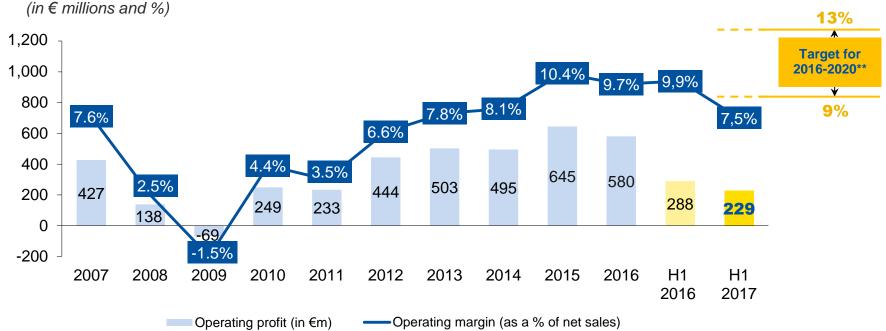
^{*} On recurring activities.



^{**} At constant scope of consolidation and raw materials prices, and with markets expanding at a 2.5% CAGR

Consolidation in TB margin led by competitiveness, product innovation and customer satisfaction

▲ RS2 operating income and margin*



^{*} On recurring activities.

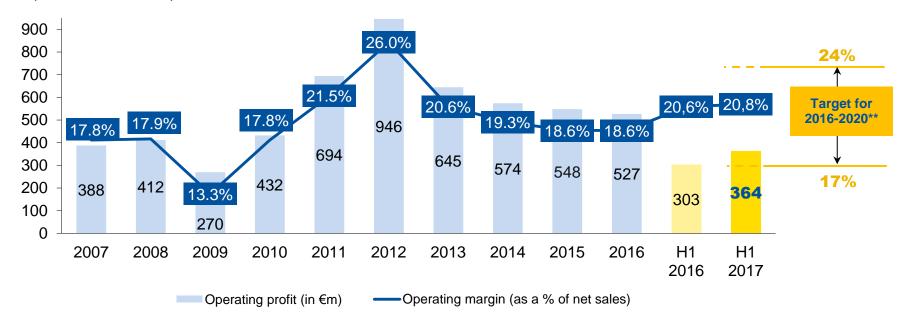


^{**} At constant scope of consolidation and raw materials prices, and with markets expanding at a 1.5% CAGR

Specialty businesses: solid margin resistance in challenging markets

▲ RS3 operating income and margin*

(in € millions and %)



^{*} On recurring activities.



^{**} At constant scope of consolidation and raw materials prices, and with markets expanding

Disclaimer

"This presentation is not an offer to purchase or a solicitation to recommend the purchase of Michelin shares. To obtain more detailed information on Michelin, please consult the documentation published in France by Autorité des Marchés Financiers available from the http://www.michelin.com/eng/ website.

This presentation may contain a number of forward-looking statements. Although the Company believes that these statements are based on reasonable assumptions at the time of the publication of this document, they are by nature subject to risks and contingencies liable to translate into a difference between actual data and the forecasts made or induced by these statements."



Contacts

Valérie MAGLOIRE Matthieu DEWAVRIN Humbert de FEYDEAU

+33 (0)4 15 39 84 68

27, cours de l'île Seguin 92100 Boulogne-Billancourt - France

investor-relations @michelin.com

